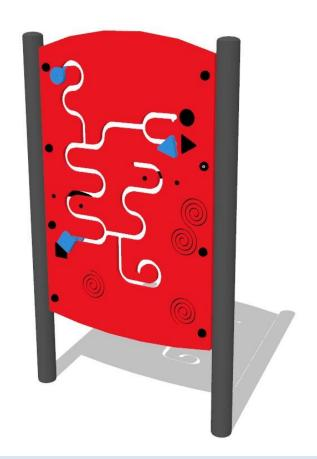

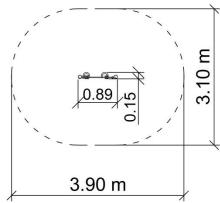
MAZE Series ELIPSO ELP-LB







TECHNICAL DATA

Maximum height fall Dimensions (W x L x H) Safety area dimensions Safety area Recommended safety

0,88 x 0,08 x 1,42 m 3,9 x 3,1 m 10,0 m²

According with PN-EN 1176: 2017

Available options:

	PREMIUM	PREMIUM PLUS
STEEL	galvanized and powder-coated steel elements	stainless steel elements
PLATES	HPL and three-coat HDPE panels with milled drawings	HPL and three-coat HDPE panels with milled drawings
FOUNDATIONS	The device permanently sited in the ground with C16 / 20 class concrete	The device permanently sited in the ground with C16 / 20 class concrete
ADDITIONAL ELEMENTS	Structural posts protected with welded steel covers; bolts and screws protected with plastic end covers; round head	Structural posts protected with welded steel covers; bolts and screws protected with plastic end covers; round head

* Due to the continuous improvement of technical solutions by FreeKids, presented drawings, including colors and dimensions may slightly differ from currently manufactured devices. Certificate of compliance with the PN-EN 1176: 2017

